

Monthly Financial Report May 31, 2020





Internal Management Report prepared by Finance (Unaudited)



Monthly Report May 2020

- General Fund
- Hidalgo County Property Tax Collection Report
- Sales Taxes Snapshot
- Court Fees
- Budget vs Actual Expenditure by Department
- Other Funds
- Utility Fund
- Bridge Fund
- Golf Fund
- Event Center
- PEDC

General Fund



93%	6	CURRENT LEVY PRO	
Tax Roll Year	ORIGINAL TAX LEVY	COLLECTED TO DATE	OUTSTANDING
2019 Roll	\$22,493,509	\$20,943,414	\$1,550,095
2018 & Prior	\$2,556,148	\$453,186	\$2,102,962

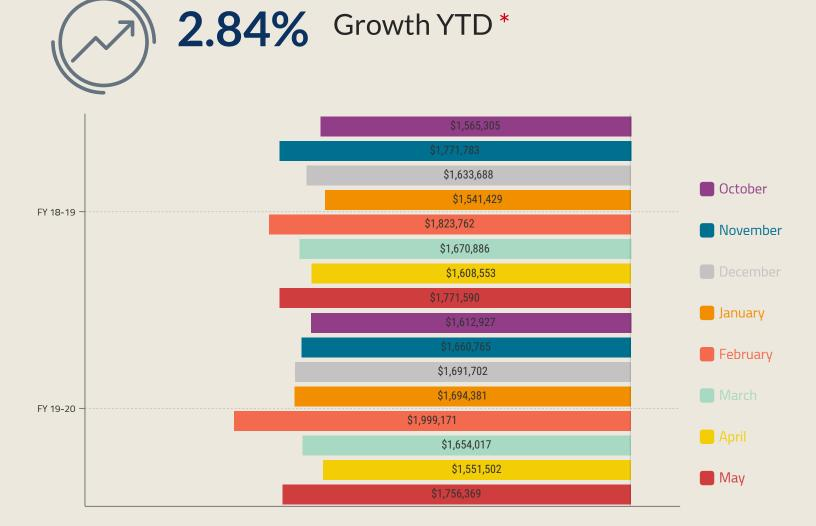
- -.77% decrease in Current collections
- -2.91% decrease in Delignuent collections



DELINQUENT LEVY PROPERTY TAX

COLLECTED

Sales Taxes Collection Snapshot-May 2020






Municipal Court Fees-May 2020



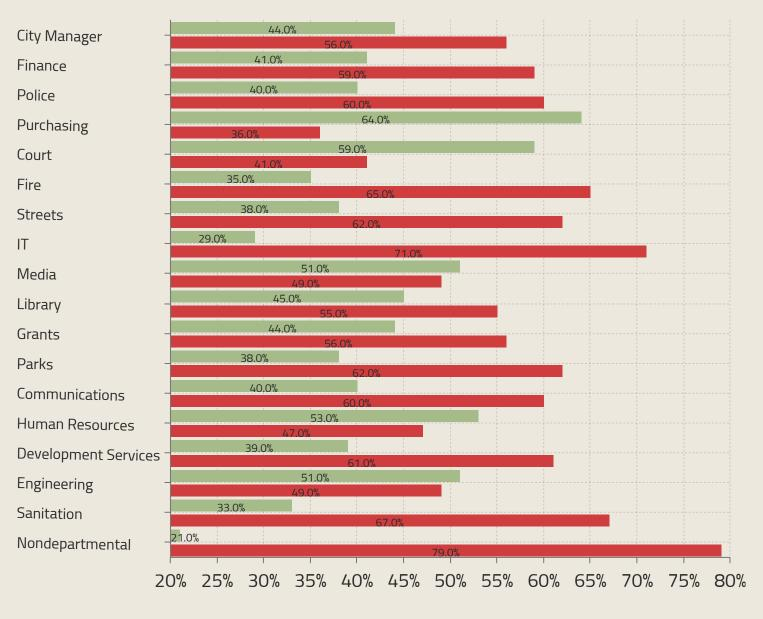






Overall Decrease in last two -50% Overall Decr

Benchmark for Budget spent as of May 2020



% Remaning Budget





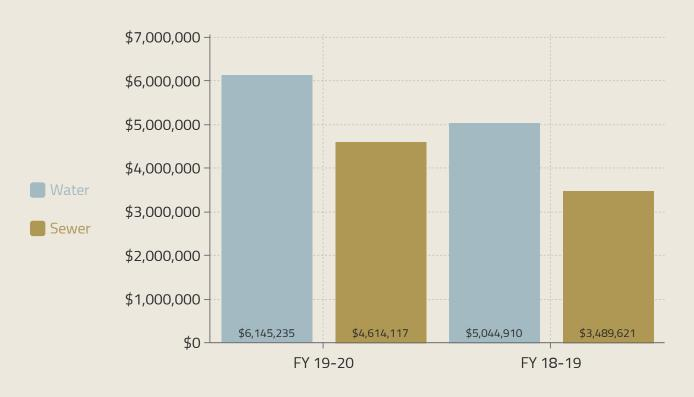
GENERAL FUND AVAILABLE RESOURCES

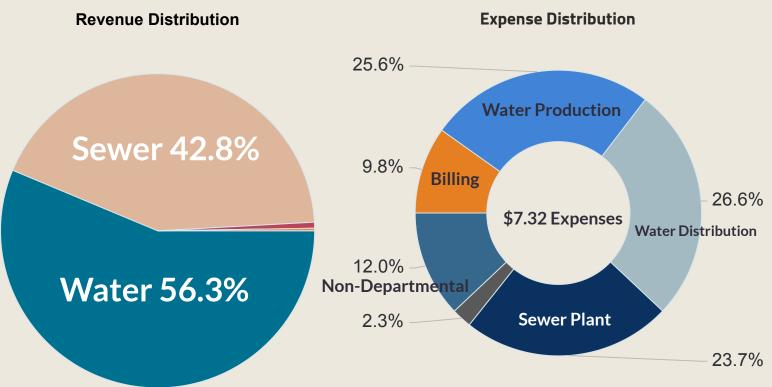


Other Funds



Revenues have increased about 22% compared to FY 2018-2019 due to increase water and sewer rates.





Utility Fund as of May 2020-cont.

Debt Coverage Ratio

Net Revenues as of May 2020



Maximum Debt Payment as of May 2020

\$4.3 Million



Required to be at = or > than 1.10



\$

UTLITY FUND AVAILABLE RESOURCES





April 2020

Bridge Fund as of May 2020

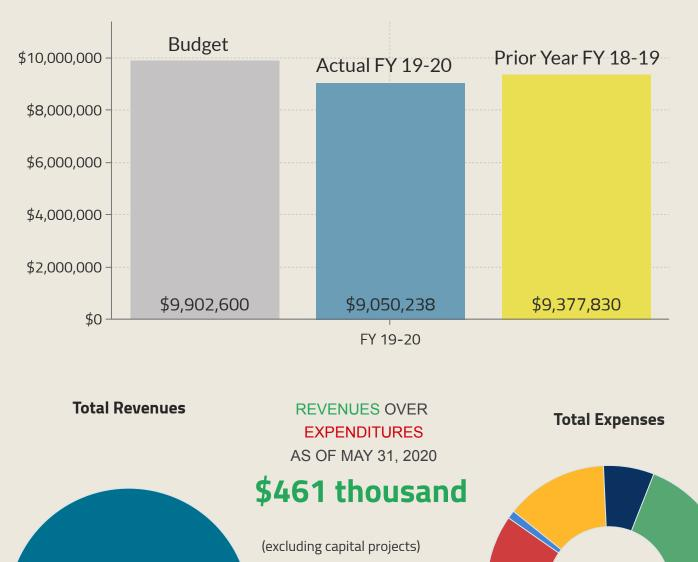
97.8% Toll Fees

Toll Fees show -3% decrease compared to last FY



\$8.78Million

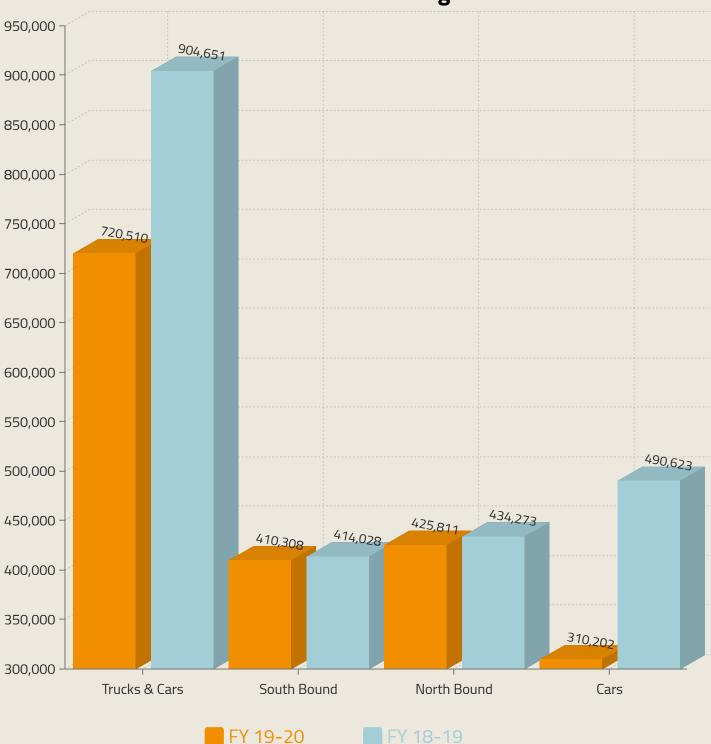
67% Transfers Out



BRIDGE FUND AVAILABLE RESOURCES

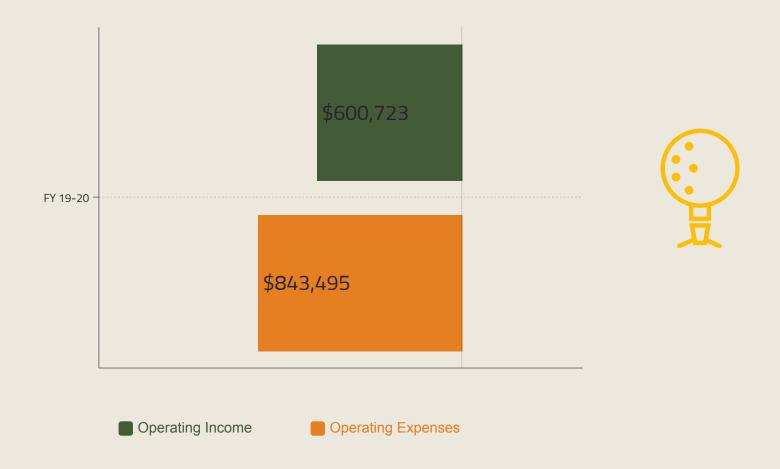
\$1.43 MILLION

Bridge Fund as of May 2020-cont.



Number of Crossings

Golf Fund as of May 2020





Transferred from General Fund to Break Even



Event Center Fund as of May 2020





Revenues




Transferred from General Fund to Break Even



NOTES RECEIVABLE







\$3.1 Million Land Available for Sale